OPTITOME[®]

Rugged high-precision machine developed especially for HD plasma cutting applications



1500

LINCOLN

ELECTRIC

OPTITOME²

A machine designed for use with FINELINE® HD and FLEXCUT[®] plasma installations to achieve very high cutting quality.

Its single-piece construction is highly sturdy, allowing simple and quick assembly. This machine can handle heavy-duty production work.

Centralised control system

- Large tactile screen integrates machine management and cutting parameters.
- Quick access to manual functions to facilitate cutting operations.

A design that optimises production

The table has compartments at every 600 mm

A cam connected to the end carriage of the machine beam activates pneumatic switches to select extraction from the compartments used while cutting.

- Each compartment has air diffuser boxes for:
 - evenly distributing extraction around the cutting area.
 - \cdot protecting the sides of the table from heating.
 - protecting the air extraction opening hatches.
 - collecting the cutting slag or pieces.



10000

The extraction louvers are located

to the build-up of slag or pieces

The plate support frame can be

at the bottom of the boxes.

This design helps extend the

effectiveness of extraction.

to air diffuser boxes.

at the top of the boxes.

Positioning laser

Green cross type positioning laser to make it easier to position the torch or align the program on the plate.



1530

OPTITOM

LINCOL

ELECTRIC

Transverse guiding system

The transverse carriage is guided by two flat-bottom rails that provide smooth guidance and accurate positioning. The racks ore turned backwards, and fully protected from splatter.

Emergency stop

The machine complies with the applicable Machinery Directive 2006/42/EC. which makes it necessary to have several emergency stop points for optimum safety. Further, it is interconnected to the environment: process and extraction and treatment of cutting fumes.

Drive units of the machines

Brushless geared motors with low backlash and maintenance-free. fitted with 750 W motors with a quick replacement system.



The assembly is controlled with

a new-generation ETHERCAT communication variator and ensures smooth movement for the machine, which allows you to reach high cutting quality levels.

With absolute encoder technology, the machine is ready to produce as soon as it is turned on, and production restart in the event of incidents or power failures are simplified.

Longitudinal guiding

Flat-bottom rails that allow smooth guiding and high positioning accuracy. They are fully protected from falling pieces or plates by the edge of the table.



The racks are turned downwards. and are thus fully protected from splatter.

The dual power system drives the machine smoothly.

As a result, they are less sensitive folded away easily to have access It has plate holder irons measuring 100 x 4 mm placed at every 50 mm.

Main options

Oxyfuel cutting

Torch assembly with its gas circuit OXY ESSENTIAL with automatic gas adjustment and its electric igniter integrated into the MACH HPi torch. The assembly can be mounted easily instead of the plasma torch in the torch impact safety system of the numerical tool holder.

The torch thus benefits from the impact safety system, which protects it from tilting pieces, for instance. The maximum cutting capacity is 50 mm.

Pipe cutting

For cutting shapes of all types in round pipes: openings, cod mouth, holes, cutting to length etc.

Maximum length: 2, 3, 4 or 6 m depending on the size of the machine.

Maximum diameter: 350 mm. 10 mm thick.

Central extraction (in line with the stock).

Pipe holding system with mandrels and spider rotators or spider rotators with rollers.



HPC digital process III

Educational, intuitive, automatic.

The most intuitive and efficient digital control on the market. It fully manages the cutting machine: from the trajectory to the processes.

The ergonomics of the HMI and its large 21" 16/9 touch screen make it operator friendly and easy to use.

How does the automatic adjustment of processes work on HPC III?



Program selection material, thickness, sheet format

HPC III offers one

or more cutting solutions



ା ବା ପ୍



The adjustment of all

parameters is done

automatically

ULTRA SHARP2 function integrated database offering up to10 cutting qualities

FINELINE® HD

FINELINE[®] HD power sources designed for high quality cutting and cost reduced production.

- Reliable technology, 3 year warranty
- Reduction of gas consumption
- Increased life time of wearing parts

FINELINE® 170HD

- 170 A @ 100 %
- 30 mm production piercing plate
- 50 mm sheet metal edge

FINELINE® 300HD

- **300** A @ 100 %
- 45 mm production piercing plate
- 50 mm* sheet metal edge (* limit of table)



FLEXCUT®

FLEXCUT[®] power sources designed for economical air-plasma cutting with good quality.


FLEXCUT[®] 125

- Cost effective cutting or marking Air/Air
- 125 A @ 100 %
- 30 mm production piercing plate
- 45 mm sheet metal edge

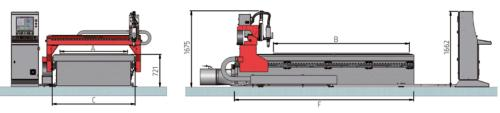


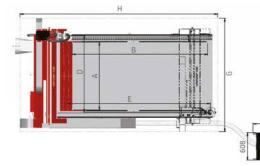
Main technical specifications:

CNC	HPC DIGITAL PROCESS III EtherCAT with joystick and teleservice with ETIC module			
Cutting dimensions	2 000 x 1 000 mm / 1 500 x 3 000 mm / 2 000 x 4 000 mm / 2 000 x 6 000 mm			
Thickness	Max. 50 mm			
Displacement speed	22,5 m/min (maximum speed when X and Y move at the same time in manual mode) 15 m/min in automatic production			
Positioning accuracy	0,05 mm			
Drive units	 BRUSHLESS EtherCAT 750W Absolute encoders Low backlash and maintenance-free geared motors 			
Transverse guiding system	Machined beam incorporating racks and flat-bottom rails			
Longitudinal rails	Full protection for rails with racks and flat-bottom rails			
Frame height	700 mm to 750 mm			
Beam height	It makes it possible to place rectangular pipes up to 200 mm high			
Support table	 With compartments over every 600 mm, with pneumatic selection Each compartment has a box for diffusing air and recovering splatter 			
Machine safety systems	Compliant with machine directive 2006/42/EC			
Plasma process	FINELINE® 170HD or 300HD , FLEXCUT® 125			
Oxyfuel process	MACH HPi torch			



OPTITOME[®] dimensions with standard table





		OPTITOME ⁽²⁾				
		2010	1530	2040	2060	
A B C D E F G H	Α	2 000	1500	2 000	2 000	
	В	1000	3 0 0 0	4 0 0 0	6 000	
	С	2 340	1 840	2 340	2 340	
	D	2 200	1 650	2 200	2 200	
	Е	1 370	3 170	4 170	6 320	
	F	2 100	3 950	4 900	7 000	
	G	3 050	2 504	3 050	3 050	
	Н	2 550	4 375	5 325	7 380	

CUSTOMER ASSISTANCE POLICY

The business of Lincoln Electric is manufacturing and selling high quality welding equipment, consumables, and cutting equipment. Our challenge is to meet the needs of our customers and to exceed their expectations. On occasion, purchasers may ask Lincoln Electric for information or advice about their use of our products. Our employees respond to inquiries to the best of their ability based on information provided to them by the customers and the knowledge they may have concerning the application. Our employees, however, are not in a position to verify the information provided or to evaluate the engineering requirements for the particular weldment. Accordingly, Lincoln Electric does not warrant or guarantee or assume any liability with respect to such information or advice. Moreover, the provision of such information or advice, expand, or alter any warranty on our products. Any express or implied warranty that might arise from the information or advice, including any implied warranty of merchantability or any warranty of fitness for any customers' particular provises is specifically disclaimed.

Lincoln Electric is a responsive manufacturer, but the selection and use of specific products sold by Lincoln Electric is solely within the control of, and remains the sole responsibility of the customer. Many variables beyond the control of Lincoln Electric affect the results obtained in applying these types of fabrication methods and service requirements.

Subject to Change - This information is accurate to the best of our knowledge at the time of printing. Please refer to www.lincolnelectriceurope.com for any updated information.





